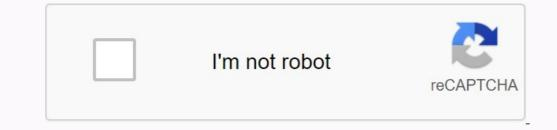
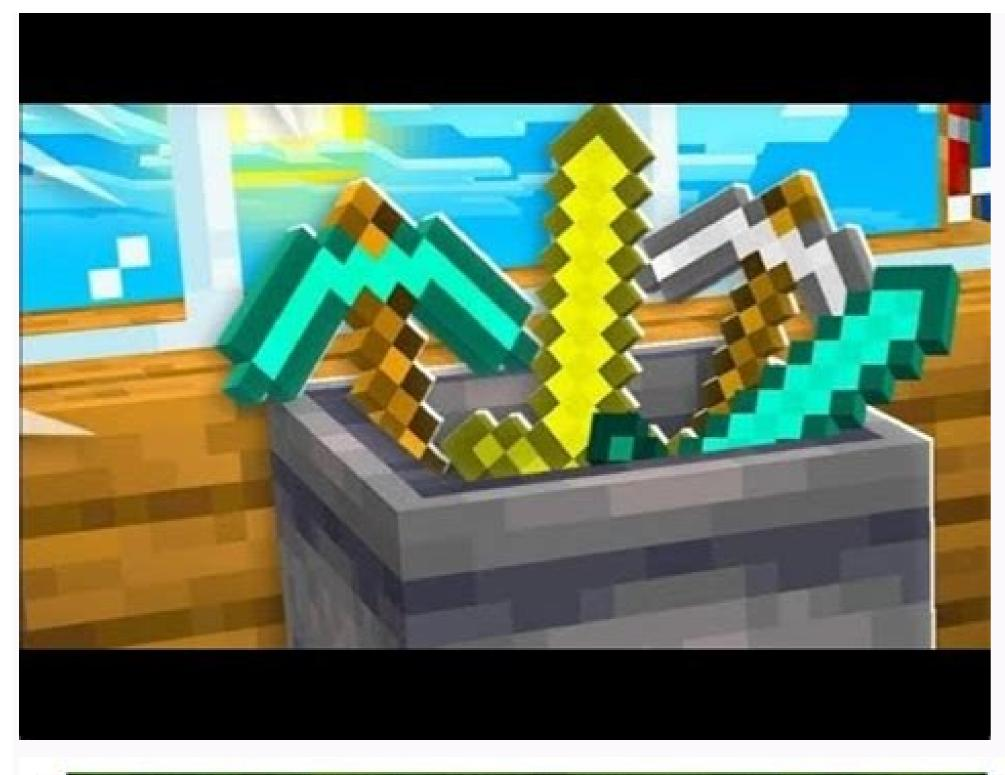

Minecraft life hacks 2021















20 ways to die in minecraft. Minecraft tips and tricks 2021 survival.

Minecraft is an absolutely massive game that is still evolving. There is a lot to know. Today I present 25 little mechanics, features and facts about Minecraft that will help you blow your brain. Gamer Merch â supports me directly! Â Want a Minecraft server? Â + Use the code âwattles â ¢ links to become a member of channel â second channel â Twitter https https â Instagram Discord Subreddit â Subscribe For Minecraft players, players need to survive nature. So one of the first buildings they create is a small hideout where they can eat, sleep and store their supplies. You can do this with Birebone elements, but over time you can do a lot to transform it from hideout to home. Players mainly need an enclosed room with a crafting table, a stove, a bed, several boxes, etc. to survive. But there are a lot of home and hacker ideas that hide the comfortable look of places. Although the ideas for decorating a decor can be endless, people are constantly inventing unique designs. Here are some of the best and proven hacks that can spruce up any home construction. 5) Library Library in Minecraft (photo via Mapcraft) Even though players are technically building a library around the enchanted table, shelves can be used as a decorative block to build libraries. These rooms may have a study table with a chair and walls filled with bookshelves. You can also place several other expensive blocks, such as the cartographic table and the tribune. 4) Shelves with shelf collapse in the vall (photo via Minecraft Furniture) Of course, collapses are not traditionally used as shelves, but they can look great for storing various items. Players can place shutters in the walls and open them, creating a platform for many items such as a cauldron, lantern, etc. 3) Dining Room Dining Room Dining Room (photo with Minecraft, players can eat food from anywhere, even underwater! But a more beautiful dining table can be more of a decoration for the sake of aesthetics. Players can create tables and chairs of different shapes and sizes using many elements. The base can be made from stairs in the form of chairs and half-price, for example2) Sofa ward (image from the Minecraft furniture website). The player character cannot do them. A sofa is a unique way to make a home luxurious. Many versions of the sofa can be created with different elements. The foundation can be made using ladders, traps or even half slabs and full blocks. 1) Minecraft kitchen (image is taken from Minecraft kitchen mainly consists of a kitchen plate or a workbench for processing ingredients. However, players can surround these two aesthetically pleasing kitchen blocks. Expressily vents can be built over the ovens and barrels and chests can be specially designed for product storage. It is also possible to prepare the kitchen plate and wash. Players can make the simplest structures, but these aesthetic ornaments can create an exciting and beautiful place. They can turn their Minecraft Safehouse into a warm and familiar home. Quick links ten years after the release of Minecraft became the best game of all time. Every day many new players create the world first. They soon get used to managing games, creating recipes, mining resources, etc. Even if you developed, there are many features that beginners may not know about. This article presents amazing Minecraft Life Hacks for new players. These life hacks will definitely improve your Minecraft experience and help players progress in the game. LifeHaki for Minecraft Beginners. Beginners will find it boring to move all items from their inventory to the chest. Shift-click and double-left-click on any object to move all piles of that object from inventory to chest or from chest to inventory. This link also works with other repositories like funnels, droppers, etc. 4) Use buckets with buckets with buckets with buckets with buckets of lava pools (image from Minecraft). Bones with lava can be a great source of fuel for beginners. Players can easily create lava farms in Minecraft using the recently added Indian drops. As you approach the void realm, mining lava won't be a problem. One bucket in a lava furnace can smell 800 scents. This is the most durable fuel in Minecraft. 3) Use carpets or panels from hostile crowds of the Frai of many players would like to create a beautiful starting base to protect themselves from hostile crowds. However, dangerous crowds can appear in dark corners and attack players. An easy way to prevent them is to place torches everywhere, but it may seem ugly. Instead of torches, players can also hide the lights under tiles and carpets to avoid the effort. Players can also hide the simplest way of Minecraft to climb high heights. Beginners may not be aware of this large block and finally spend their time buildings with blocks. Players can create six scaffolding using six bamboo and a rope. Do not worry when you are looking for a bamboo bamboo. They can also be obtained from the loads found in the wrecks. 1) Avoid falling damage in Minecraft games, players can use a variety of blocks and objects to avoid fall damage, such as shrubs, mucus blocks, etc. One of the most common ways to avoid drop damage is to use a bucket of water. Players can pour water just before kicking the ground to avoid damaging the fall. It's not an easy tip, so beginners will have to train for a while. Note. This list is subjective and only reflects the author's opinion. Quick links